
Patriotic Lap Quilt - Use any 12" block

Examples show Friendship Star and Churn Dash blocks.


Quilt size: 46" x 58"

Block size: 12" (12-1/2" unfinished) Borders finished widths: 1" and 4"

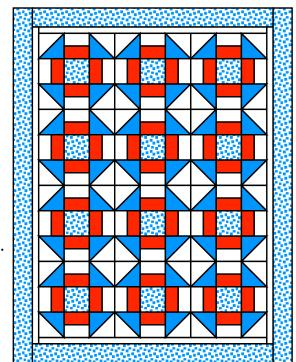


Coastal Quilters Guild Veterans Quilt Project









Fabrics needed:

12 (12-1/2" unfinished) blocks

 $\frac{1}{2}$ yard for inner border

1 yard for outer border

 $\frac{1}{2}$ yard for binding

Cutting:

Inner borders: 6 (1-1/2" \times width of fabric) strips Outer borders: 6 (4-1/2" \times width of fabric) strips

Binding: 6 (2-1/2" x width of fabric) strips

Assembly:

- 1. Piece your choice of 12 (12-1/2" unfinished) blocks.
- 2. Referring to the diagram, sew blocks into rows.
- 3. Sew rows together.
- 4. Add inner and outer borders.